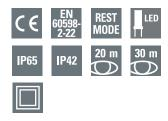
Self-contained luminaires

SafeLite





Safelite self-contained luminaires

- Compliant with EC standards
- EN certified
- All applications covered (Escape route, Anti-panic, Exit sign)
- One product throughout installation for same look and feel across the building
- Accessories available for a better integration in all buildings
- Easily installed as retro fit due to good performance ensuring scheme compliance
- 1h, 2h & 3h Duration
- Latest generation LEDs with high lumen/watt ratio

Recessed base:



Cone Diffuser:




Plexi Diffuser:



Recessed box:



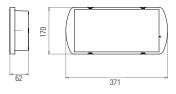
Wire guard :



SafeLite	20m	
	mm 811	

270 mm





SafeLite

Function	Use either as an emergency luminaire or exit sign		
Testing system	Stand Alone		
Rest Mode	Possibility to switch off the luminaire when operating on battery mode (TLU)		
Housing	Polycarbonate, Glow wire test : 850°C, RAL9003		
Type of mounting	Surface Options : see accessories page		
Terminals	up to 2.5 mm ² (connector type depending on product variant)		
Degree of protection	IP42/IK04 or IP65/IK07		
Operation Mode	Non Maintained or Maintained & Non Maintained mode selectable		
Connection voltage	230V -/+ 5% [220V-240V] 50-60Hz		
Permissible ambient temperature	+5°C to +40°C		
Battery	Ni-Cd		
Light source	LED strip		
Viewing distance	20m or 30m		
Insulation class	I		
Dimensions in mm	20 m viewing distance version: 270 x 119 x 49 30 m viewing distance version: 371 x 170 x 62		
Lighting performance	See photometric data pages		

49 mm